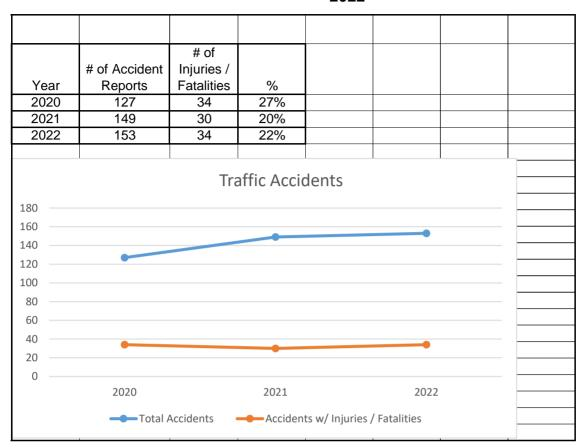
# Yearly Report - Activity 2022

	JAN	FEB	MAR	APR	MAY	JUNE	JULY	AUG	SEP	ост	NOV	DEC	TOTAL
	VAIT	1 25	WAIX	ALIX	III/A I	OONE	UULI	AUU	OL.	001	1101	DLO	TOTAL
Traffic Stops													884
Calls Answered	303	341	388	413	410	388	441	450	425	378	401	346	4684
911 Calls													3,175
Community Policing	4	6	5	12	36	16	18	50	24	23	10	34	238
Road Patrol	652	654	714	653	797	559	504	633	660	797	788	887	8298
Traffic Hours	98	124	96	100	117	102	109	123	143	152	125	214	1503
Criminal Inv.	365	419	442	445	468	358	391	374	367	342	290	323	4584
Court Hours	4	3	5	1	4	6	2	15	19	3	1	0	63
Report Writing	202	184	231	214	196	185	229	218	210	216	257	194	2536
Other Hours	236	294	249	215	231	453	362	637	509	485	472	419	4562
Miles	5,801	6,143	7,903	7,352	6,792	6,342	5,992	7,300	7,088	6,082	6,955	6,393	80,143
Accidents - Prop.	16	4	10	11	8	9	12	11	14	9	10	5	119
Injury	2	2	3	4	9	2	1	1	2	4	4	0	34
Fatality	0	0	0	0	0	0	0	0	0	0	0	0	0
Parking Tickets	0	0	1	3	1	0	2	0	0	0	0	0	7
Criminal Reports	35	32	42	52	47	32	42	46	30	31	39	24	452
Reports Cleared	21	23	25	35	26	27	25	33	22	20	21	14	292
Clearance Rate	60%	72%	60%	67%	55%	84%	60%	72%	73%	65%	54%	58%	65%

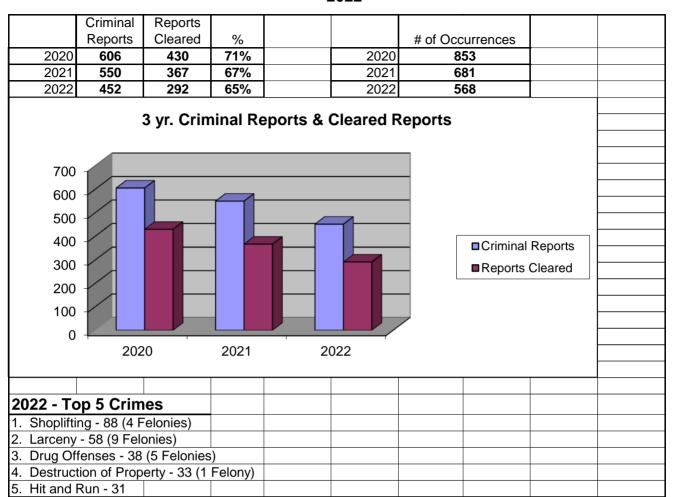
# Yearly Report - Activity 2022

2022	JAN	FEB	MAR	APR	MAY	JUN	JUL	AUG	SEP	ост	NOV	DEC	TOTAL
Criminal Reports	35	32	42	52	47	32	42	46	30	31	39	24	452
Reports Cleared	21	23	25	35	26	27	25	33	22	20	21	14	292
Clearance Rate	60%	72%	60%	67%	55%	84%	60%	72%	73%	65%	54%	58%	65%
2021	JAN	FEB	MAR	APR	MAY	JUN	JUL	AUG	SEP	ост	NOV	DEC	TOTAL
Criminal Reports	44	24	39	35	36	55	60	52	47	46	56	56	550
Reports Cleared	25	13	33	27	25	44	46	30	30	32	31	31	367
Clearance Rate	57%	54%	85%	77%	69%	80%	77%	58%	64%	70%	55%	55%	67%
2020	JAN	FEB	MAR	APR	MAY	JUN	JUL	AUG	SEP	ост	NOV	DEC	TOTAL
Criminal Reports	70	51	66	38	47	41	55	61	61	43	37	36	606
Reports Cleared	44	38	52	32	28	29	42	46	45	37	22	15	430
Clearance Rate	63%	75%	79%	84%	60%	71%	76%	75%	74%	86%	59%	42%	71%

#### Accidents 2022



#### Criminal Reports 2022

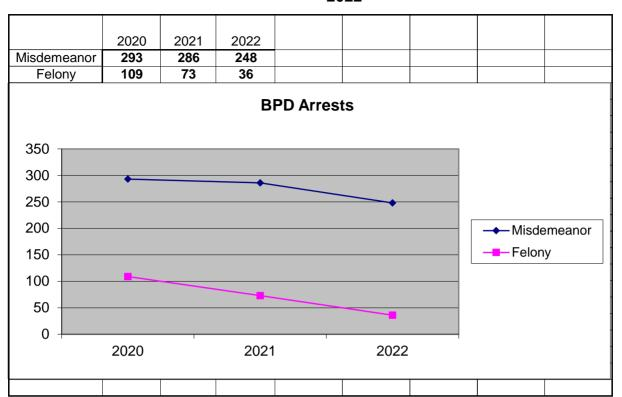


N	1ISD	EME	EAN	OR A	4RR	<b>EST</b>	S						
	JAN	FEB	MAR	APR	MAY	JUN	JUL	AUG	SEPT	ОСТ	NOV	DEC	TOTAL
ABANDONED VEHICLE		1											1
ANIMAL CARE ORDINANCE												1	1
ASSAULT				1								1	2
BATTERY			3	2				1		1		1	8
B & E OF AUTO					1			1					2
CAPIAS ARREST			2							1			3
CONSPIRACY			2										2
CONTRIBUTING TO MINOR				1	1		1						3
CRIMINAL INVASION OF PRIVACY										2			2
DESTRUCTION OF PROPERTY		1	1		2	3	3			1			11
DISORDERLY CONDUCT		1	1		1								3
DOG / CAT AT LARGE					2						1		3
DOMESTIC ASSAULT							2						2
DOMESTIC BATTERY	1		1	3	1		1		1		1		9
DRIVING REVOKED DUI				1				1				1	3
DRIVING REVOKED 3RD OFFENSE			3				1			1			5
DUI	4	2	3		2	1	2	4	1	1	2	3	25
FLEEING					3						2	1	6
HARASSMENT						1							1
HARASSING PHONE CALLS								1					1
INTERFERENCE W/ EMERGENCY COMM.											1		1
JOYRIDING					3	1							4
LEAVING SCENE OF ACCIDENT	1						1						2
LITTERING		1											1

	JAN	FEB	MAR	APR	MAY	JUN	JUL	AUG	SEPT	ОСТ	NOV	DEC	TOTAL
OBSTRUCTING POLICE OFFICER	1	1	1	2	1		1	1	2	1			11
OBTAINING FALSE PRETENSE		1											1
PETIT LARCENY		1			1			3					5
POSSESSION OF CONTROLLED SUB.	2	5	4	1	3	1		1	3		1	2	23
POSSESSION OF MARIJUANA	1				1			1					3
PUBLIC INTOXICATION					1								1
RECKLESS DRIVING			1										1
SHOPLIFTING	3	1	10	20	6	8	7	12	4	5	3	5	84
TRESPASSING						1	1		2	1			5
VIOLATION OF BOND	1	1											2
VIOLATION OF PROTECTIVE ORDER		1						1					2
WARRANT FROM OTHER JURISDICTION	1						6		2				9
TOTAL MISDEMEANORS	15	17	32	31	29	16	26	27	15	14	11	15	248
TOTAL MISDEMEANORS	15	17	32	31	29	16	26	27	15	14	11	15	248
TOTAL MISDEMEANORS	15	17	32	31	29	16	26	27	15	14	11	15	248
TOTAL MISDEMEANORS	15	17	32	31	29	16	26	27	15	14	11	15	248
TOTAL MISDEMEANORS	15	17	32	31	29	16	26	27	15	14	11	15	248
TOTAL MISDEMEANORS	15	17	32	31	29	16	26	27	15	14	11	15	248
TOTAL MISDEMEANORS	15	17	32	31	29	16	26	27	15	14	11	15	248
TOTAL MISDEMEANORS	15	17	32	31	29	16	26	27	15	14	11	15	248
TOTAL MISDEMEANORS	15	17	32	31	29	16	26	27	15	14	11	15	248
TOTAL MISDEMEANORS	15	17	32	31	29	16	26	27	15	14	11	15	248
TOTAL MISDEMEANORS	15	17	32	31	29	16	26	27	15	14	11	15	248
TOTAL MISDEMEANORS	15	17	32	31	29	16	26	27	15	14	11	15	248

	F	ELO	NY	ARR	REST	S							
	JAN	FEB	MAR	APR	MAY	JUN	JUL	AUG	SEPT	OCT	NOV	DEC	TOTAL
BREAKING AND ENTERING							1	1					2
BURGLARY							1	1		1			3
CAPIAS			1										1
CHILD NEGLECT									2				2
DESTRUCTION OF PROPERTY						1							1
DRIVING REVOKED DUI 3RD					1								1
DOMESTIC 3RD OFFENSE							1						1
DUI W/ FLEEING										1			1
ESCAPE							1						1
FALSE PRETENSE	1												1
FLEEING - RECKLESS INDIFFERENCE	1				1				1	1			4
FLEEING W/ INJURY										1			1
FORGERY						1							1
GRAND LARCENY		1			1								2
MALICIOUS WOUNDING	1												1
MAKING TERRORISTIC THREAT											1		1
POSSESSION OF STOLEN VEHICLE							1						1
SHOPLIFTING 3RD			1			1		1				1	4
SOLICITING A MINOR VIA COMPUTER					2	1							3
STRANGULATION				1			1					1	3
UTTERING						1							1
TOTAL FELONIES	3	1	2	1	5	5	6	3	3	4	1	2	36

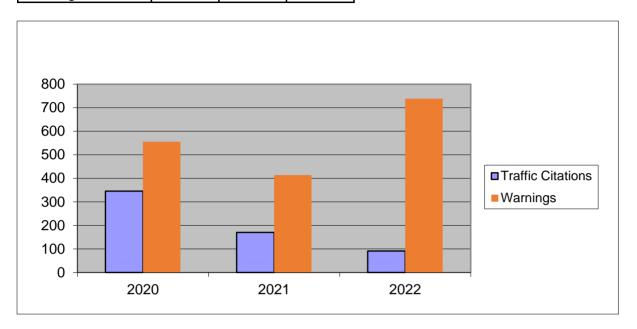
### Misdemeanor / Felony Arrests 2022



	TRAFFIC CITATIONS												
	JAN	FEB	MAR	APR	MAY	JUN	JUL	AUG	SEPT	OCT	NOV	DEC	TOTAL
DEFECTIVE EQUIPMENT		1											1
DRIVING REVOKED/SUSP	1	4	2	1	1			2	1	4	1	2	19
DRIVING REVOKED/SUSP DUI					1								1
EXPIRED MVI STICKER		4		1									5
EXPIRED REGISTRATION	1			1							1		3
FAILURE TO MAINTAIN CONTROL			1										1
IMPROPER REGISTRATION		1	1						1				3
IMPROPER USE OF TRAFFIC LANE											1		1
NO CHILD RESTRAINT		2											2
NO INSURANCE	1	4	2					1	1	2		1	12
NO INSURANCE CARRIED	1		1				1					1	4
NO MVI STICKER	1												1
NO OPERATORS				1				1			1	1	4
NO REGISTRATION	1							1					2
PASSING SCHOOL BUS												1	1
RUNNING RED LIGHT									1				1
RUNNING STOP SIGN			1						1	1			3
SPEEDING		2		5	3	3		7	3		1	3	27
TOTAL TRAFFIC CITATIONS	6	18	8	9	5	3	1	12	8	7	5	9	91

# Traffic Citations / Warnings 2022

	2020	2021	2022
Traffic Citations	346	170	91
Warnings	555	414	738



#### **Top 5 Comparisons**

2020		2021		2022	
Reports		Reports		Reports	
Shoplifting	107	Larceny	76	Shoplifting	88
Fraud	107	Drug Offenses	60	Larceny	58
Larceny	70	Shoplifting	52	Drug Offenses	38
Drug Offenses	66	Destruction of Property	46	Destruction of Property	33
Hit and Run	46	Hit and Run	40	Hit and Run	31
Traffic		Traffic		Traffic	
Speeding	97	Driving Suspended	40	Speeding	27
No Seatbelt	69	Speeding	38	Driving Suspended	19
Driving Suspended	60	No Seatbelt	26	No Insurance	12
No Insurance Carried	32	No Insurance Carried	16	Expired MVI	5
No Insurance	14	MVI / Insurance / Operators	7	Insurance Carried / Operators	4
Misdemeanor Arrests		Misdemeanor Arrests	•	Misdemeanor Arrests	
Shoplifting	75	Shoplifting	49	Shoplifting	84
Drug Offenses	45	Drug Offenses	46	Drug Offenses	26
Warrant from Other Jurisdiction	23	Petit Larceny	34	DUI	25
DUI	20	DUI	26	Destruction of Property	11
Obstructing Police Officer	15	Domestic Battery	22	Obstructing Police Officer	11
Felony Arrests		Felony Arrests		Felony Arrests	
Fraudulent Use of Access Dev.	45	Fraudulent Use of Access Dev.	19	Fleeing Reckless Indiff.	4
Shoplifting 3rd	14	Shoplifting 3rd	8	Shoplifting 3rd	4
Fugitive from Justice	5	Capias	6	Burglary	3
Child Neglect	4	Poss. Intent to Deliver	6	Soliciting a Minor Via Computer	3
Domestic 3rd Offense	4	Driving Revoked DUI 3rd	5	Strangulation	3
Poss. Intent to Deliver	4			_	_
911 Calls		911 Calls		911 Calls	
Suspicious Activity / Person	524	Request for Officer	588	Request for Officer	332
Request for Officer	513	Suspicious Activity / Person	459	Suspicious Activity / Person	261
MVA	297	Welfare Concern	412	Alarm	203
Domestic Incident	255	MVA	367	MVA	196
Welfare Concern	250	Alarm	271	Welfare Check	180
Total Calls	5,612	<b>Total Calls</b>	5,763	Total Calls	3,175